



ConnectiCare.

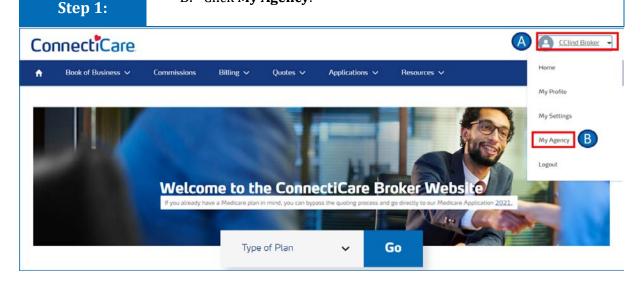


My Agency – Create Non-Principal Users



Login to the portal with username and password.

- A. Click the User drop-down.
- B. Click My Agency.

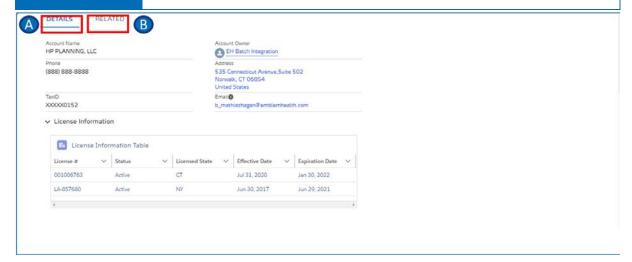




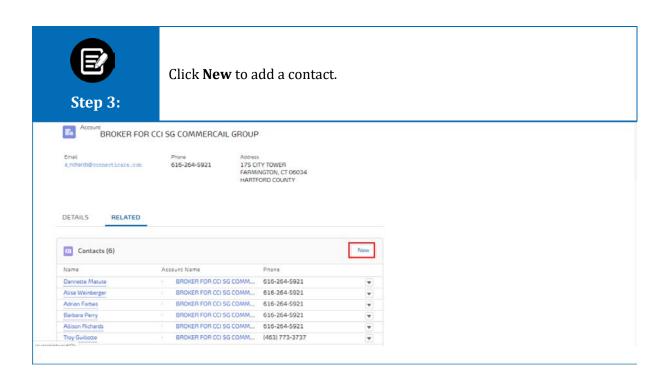
Step 2:

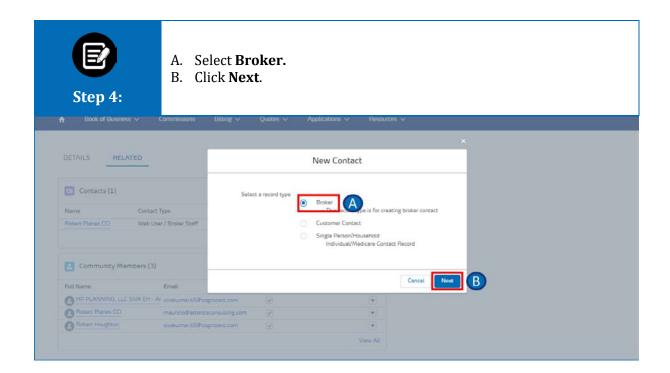
Broker Portal screen displays.

- A. Click **DETAILS** tab to view broker account details.
- B. Click **RELATED** tab to view and add new contacts.

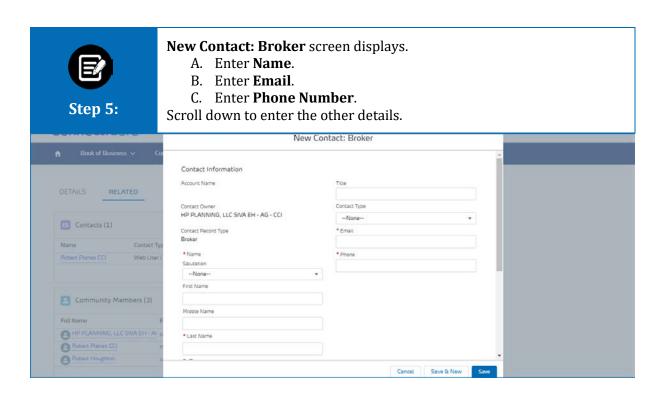


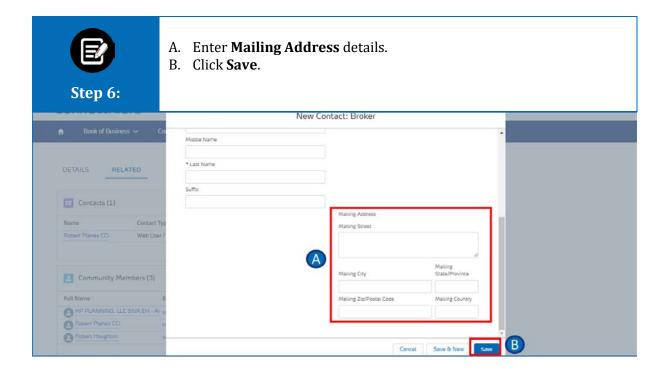




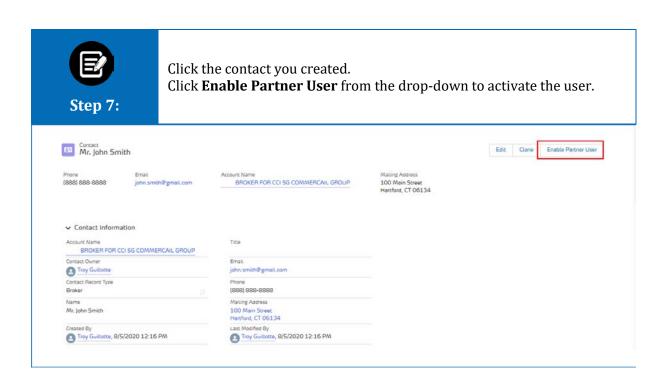


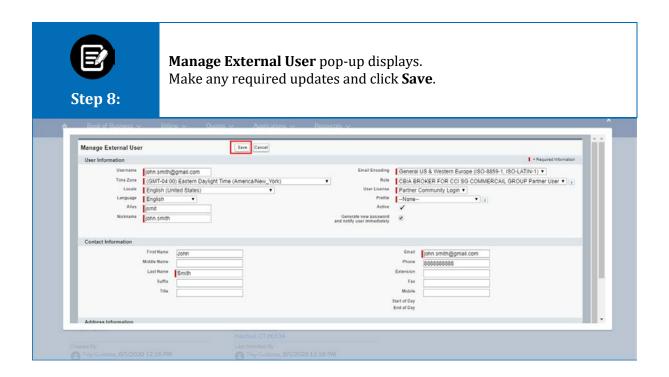




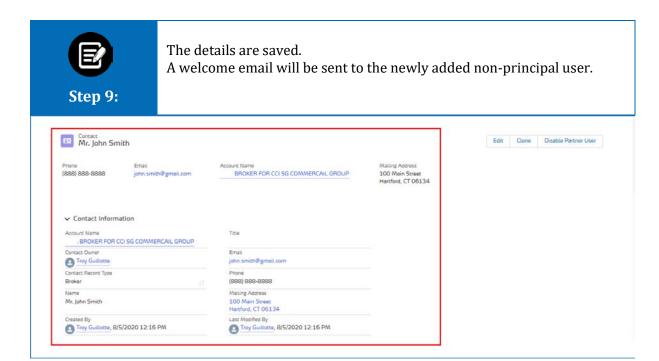


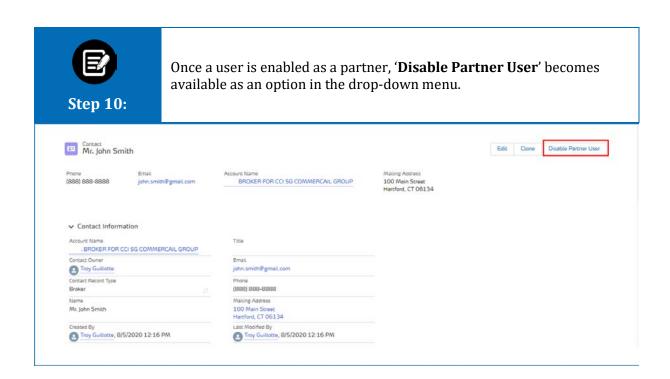




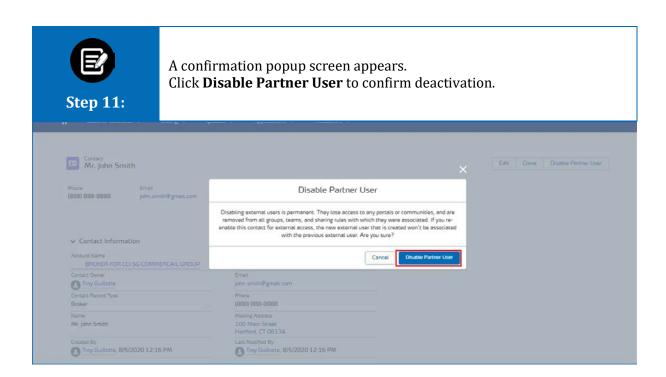




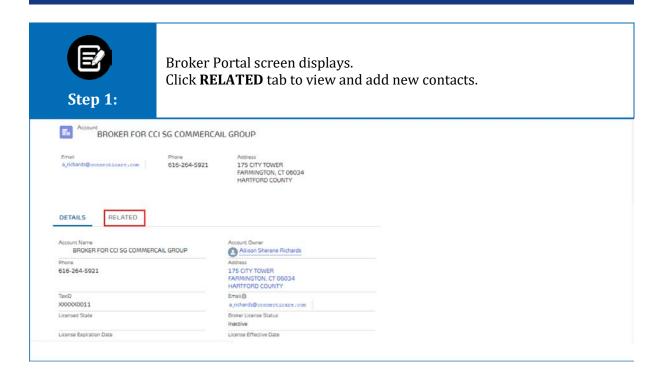




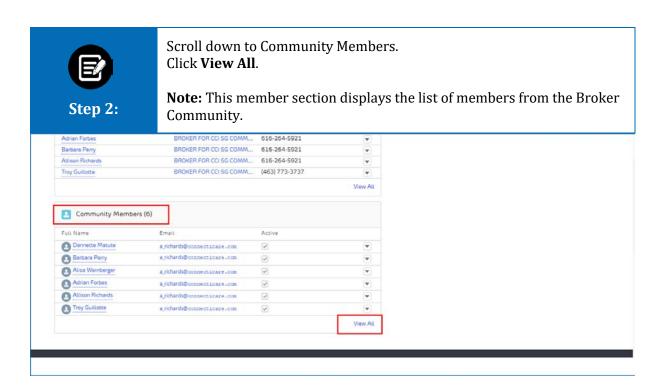


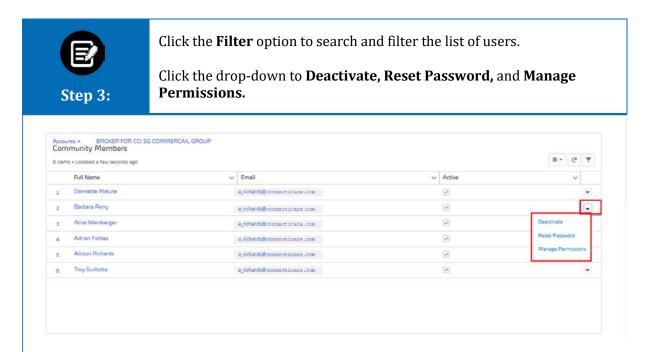


My Agency – Create Non-Principal Users









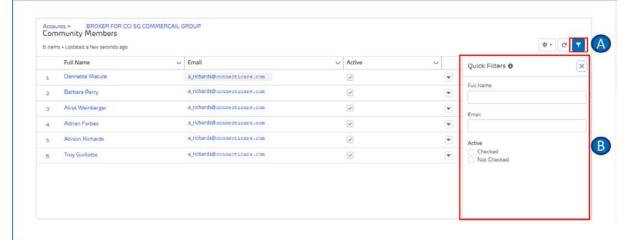




Step 4:

- A. Click the **Filter** icon to search and filter the list of users.
- B. Enter the filter criteria.

Click **Apply** to display the filtered users.

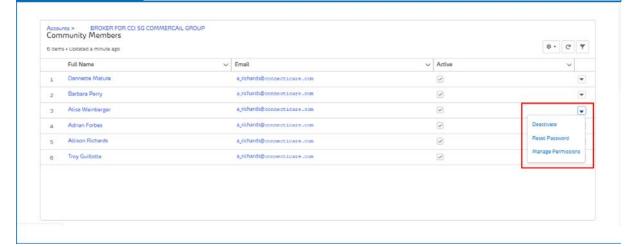




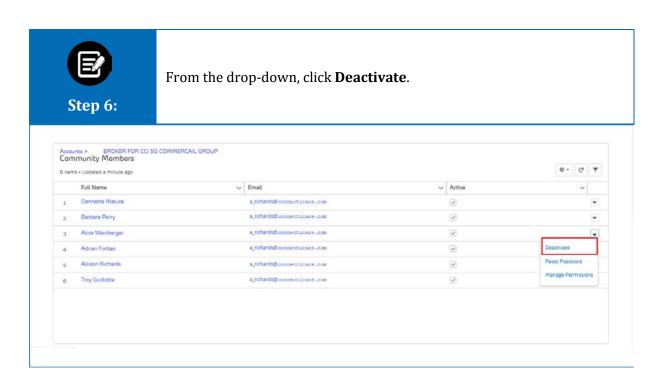
Step 5:

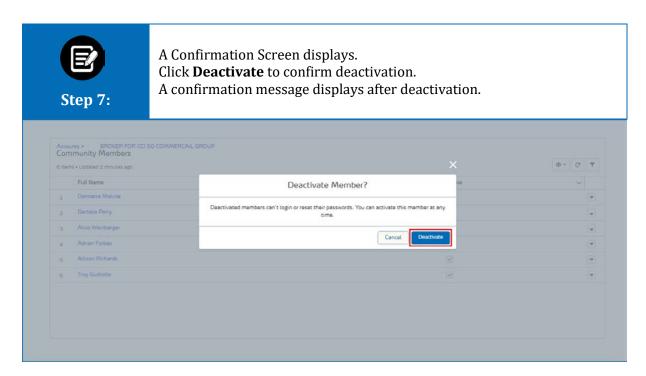
Click the drop-down for the following options:

- Activate or Deactivate
- Reset Password
- Manage Permissions











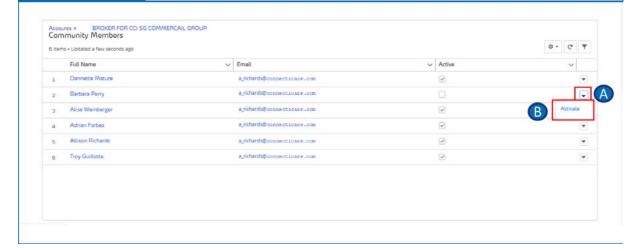


To activate an inactive/deactivated user:

- A. Click the drop-down.
- B. Click Activate.

Step 8:

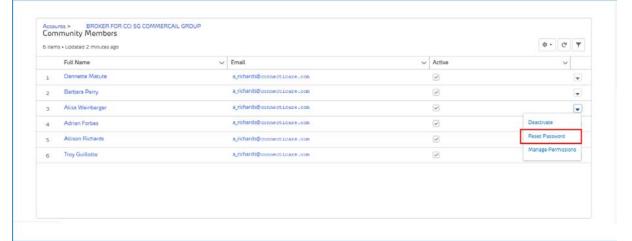
A confirmation message displays after activation.



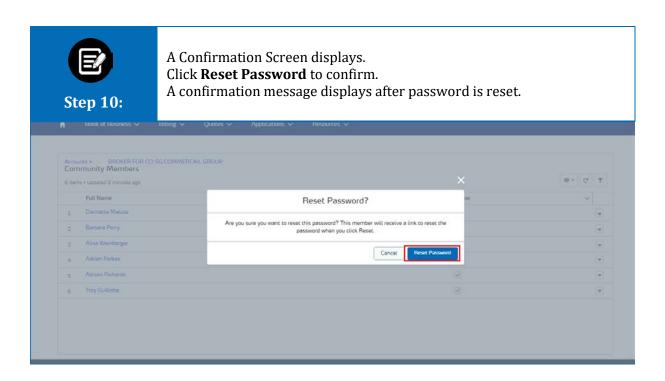


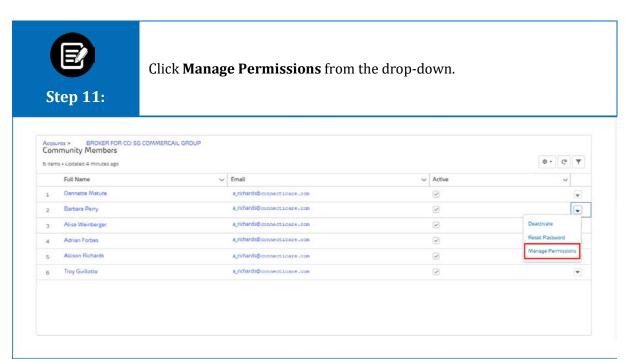
Step 9:

Click **Reset Password** from the drop-down.

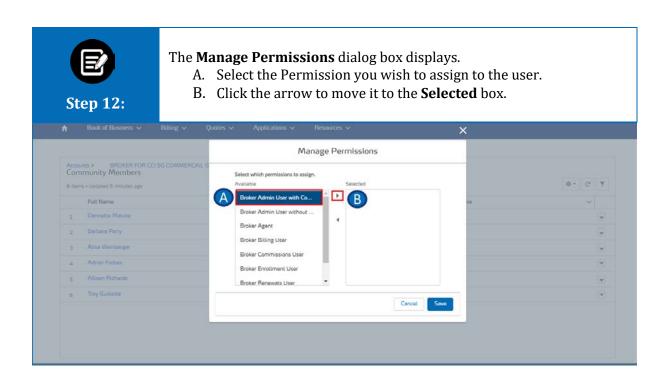


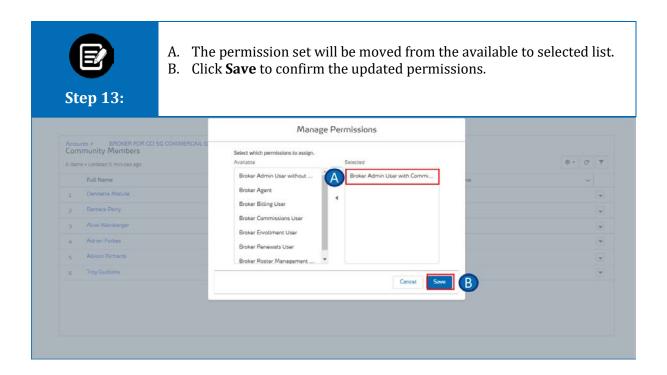
















Step 14:

The permission set matrix for different types of users are available. Permission will be set based on each user role.

Different profiles and associated access are available based on the user's role/hierarchy in the organization.

Roles / Permission Sets → Screen / Menu →	Principal User (GA, Independent, TPA)	Admin User with Comission	Admin User without Comission	Agent	Billing User	Commissions User	Roster Mgt User	Enrollment User	Renewals User
Label in Salesforce	Broker Principal User	Broker Admin User with Commission	Broker Admin User without Commission	Broker Agent	Broker Billing User	Broker Commissions User	Broker Roster Management User	Broker Enrollment User	Broker Renewals User
API name in Salesforce	Broker_Principal_User	Broker_Admin_User_with_Commission	Broker_Admin_User_without_Commission	Broker_Agent	Broker_Billing_User	Broker_Commissions_User	Broker_Roster_Management_User	Broker_Enrollment_User	Broker_Renewals_User
Home	×	×	×	×	×	×	×	×	×
Create Quote	×	×	×	×				×	×
Book of Business	x	x	x	X	x	X	×	x	
List of Accounts	x	x	X	Х	X	Х	x	X	
Account Detail	×	×	×	X	×	X	×	X	
Add Member	×	×	×	×	×		×	×	
Billing	x	x	x	X	X	X	×		
Billing History	×	x	x	x	x	x	×		
Sub-Group/ Plans	x	X	X	X	X	X	x	X	
Sub-Group/ Plan Details	×	×	×	×	×	×	×	×	
Employees	×	×	×	X	×	X	×	×	
Employee/Dependent Detail	×	x	x	×	×	x	×	×	
Edit Member, Eligibility, CLE, PCP	×	X	x	×			×	X	
Documents (group-specific)	×	x	X	Х	Х	Х	×	X	
Commissions	×	×				X			
List of Commissions	×	×				X			
Commissions Detail	×	×				х			
Agency Summary	x	x				Х			
Client Summary	×	×				X			
Quotes	×	×	×	×				×	×
List of Quotes	x	x	x	X				×	x
Quote Details	×	x	×	×				×	x
Quote & Enroll	x	X	X	X				X	X
Applications	×	x	x	×				×	x
Renewels	×	×	×	х		×			x
List of Groups	×	×	×	×		x			x
Resources	x	x	X	Х	X	X	Х	X	х
Help and Support	×	×	×	×	×	×	×	×	x
List of Documents (All Lines of Busines	×	×	×	X	×	×	X	X	×
Profile									
My Profile	×	x	×	×	×	x	x	X	x
Edit Profile	×	x	х	х	х	Х	Х	X	х
Manage Users (Related tab)	X	X							



Thank You